High-End

Video Wall Controller



MULTIPLE LAYERS FPGA VIDEOWALL CONTROLLER





Hardware Based Design

High performance video processing equipment with hardware architecture design.


- No more computer high-end specification.
- ★ No more high-end Graphic Processing Unit (GPU Card).
- ★ No more licenses.
- ★ No more blue-screen OS crash.
- ★ No more viruses and black screen.
- ★ No more ransomwares, lost data.

FPGA Dedicated Chipset

Dedicated Field Programmable Gate Array (FPGA - Tritium™ 2ndgen - 2280 Gbps) chipset is a combination of processing unit that dedicated in video signal.

This eliminated the limitation of a CPU or a GPU from conventional Software or PC controller. The unit supports 24/7 working time with over 60,000 hours MTBF.

Without the use of PCI - Express card, the unit can work flawlessly when adding or editing the total layout of the videowall set up. As each of the FPGA chip is working independently, user can replace or add new input / output card without turning off the whole chassis.





Module design with Hot Swap

Multiple form of connections for client to custom fit their system. Client can now combine HDMI - DVI - VGA - HDBaseT - IP Streaming in one total solution, maximizing system integration for IT Rack (19").

Reduce the total cost of investment in both pre & post phase of expansion. Chassis also support control multiple videowalls, further simplify the complexity of connections and management.



- High-end 4 up to *8 Layers MPiP™ Cross Screen Support 4 Layers MPiP™, up to 8 Layers-Matrix Picture in Picture (MPiP™) in each screen
- Easy control with Drag & Drop Customize complex layout with simple Click - Drag - Drop
- High-end Video Wall Control Support Overlap, Roaming, Stretching, Zoom in / out.
- Front Panel Touch Screen

Control scene mode, save / recall profile (up to 32), IP setting with just a touch

- IP Camera Direct Stream (iDirect Stream™) IP input Card can support streaming video feed direct from IP CCTV Cameras.
- Background Image Scrolling Text Scheduling Support Static Background Image and Scrolling Text for Bank and Stock house Video Wall
- WEB GUI control (Opt)

Support scene mode Scheduling - Cycle for advertising - digital signage Video Wall





Control the video wall controller directly from TCP/IP without the need of installing any software



ACVW4-3218

VIDEO WALL CONTROLLER 32 x 18 / 40 x 12 Cross Screens Video Wall

FEATURES

- Pure Hardware Structure FPGA
- Modular Design Hot swap Hybrid I/O
- Seamless Switching Auto EDID 5ms
- Bezel Compensation with Scaler
- Multiple users / rights management
- Character Superimposition, Scrolling Text (opt)
- Ultra HD Background Image (opt)
- Multiple video wall management up to 4
- Signal preview WEB GUI control (opt)
- Support Redundant Power Supply (opt)
- Control Room Mode with over IP KVM system extension
- High-end 4 Layer up to *8 Layers MPiPTM



Processing chipset

*All Pictures shown are for illustration purpose only. Actual product may vary due to product enhancement.

ALL PRODUCT, PRODUCT SPECIFICATIONS AND DATA ARE SUBJECT TO CHANGE WITHOUT NOTICE.

FPGA - TritiumTM 2nd gen

SPECIFICATION

Start up time	10s
Switching time	5ms
Chassis size (mm)	4U 440 x 350 x 178
Max Data Rate	15.2 Gbps (3.8Gbps per Lane)
Input Interface Port	4 - 40
Output Interface Port	4 - 18
Interface Support	VGA / CVBS /YPbPR / SDI / IP
(Input / Output)	HDBaseT/DVI/DP/HDMI/Fiber
Total number of	256 channel 4K / 512 channel 1080p
Input / Output channel	with Smart Management Grouping

Control	Over IP / RS-232 / Touchscreen
	RS-232 out / WEB GUI (OPT)
HDMI version	1.3 - Support 3D , Deep Color
HDCP version	1.4 / 2.0 / 2.2
Distant support	18-300m with AOC cables / Extenders
Resolution Input / Output	1280 x 720 @ 120Hz
(8 Bit RGBA color)	1920 x 1080 @ 60Hz
	1920 x 1200 @ 60Hz
	4096 x 2160 @ 30Hz
Software Language	English / Chinese / Vietnamese other language available on request

3 - 1		
Screen layer	4 Layers - *Up to 8 Layers MPiP™	
Hot-swap EDID	Support Auto EDID	
Power supply	Main - Support Redundant (OPT)	
Preview signal	Support Preview card- (OPT)	
Interface link	Analog - Digital - IP Stream	
Output restriction	Support all type of display	
	(Screens / Projectors / DLP / LED)	
Mobile Control	Support iOS & Android	
One click ON/OFF	Support	
Pixel Clock	225 Mhz	
HDMI impendance	$100~\Omega$ - ESD Protection	
Power Rating	100-240 VAC; 50/60Hz	
Power Consumption	100 - 450 W	
Fan Airflow	55 - 65 cfm (12VDC)	
Operating Temperature	-1 <i>5</i> ~ 65°C	
Storage Temperature	-30 ~ 75°C	
Storage / Operating	5~95% RH / 10~90% RH	
Humidity	(without condensation)	

^{*8} Layers MPi P^{TM} configuration will allocate double output video bandwidth on each port, the total number of output operational ports will be reduced in half.





VIDEO WALL CONTROLLER

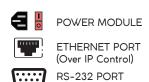
32 x 18 / 40 x 12 Cross Screens Video Wall


HYBRID I/O SLOT

Advance FPGA chip allow Angustos Video Wall Controller chassis to set up flexible input / output slot. Hybrid I/O Slot can be both Input or

Hybrid I/O Slot can be both Input or Output slot







ACVW4-3218: 4U chassis

ACVW4-3218	MAX INPUT	MAX OUTPUT
INPUT PORT	40	32
OUTPUT PORT	12	18

